Year 1 Homework

Here is a brief outline of what we will be doing in school. This is in addition to phonics and handwriting.

Remember to also log onto:

Purple Mash - https://www.purplemash.com/sch/stjohnn18

Mathletics - https://login.mathletics.com/

and

Scholastic reading - https://educator-slz03.scholasticlearningzone.com/slzportal/#/

English	Maths
Watch 'The Colour Monster':	Lesson 1
https://www.youtube.com/watch?v=Ih0iu80u04Y	Watch number bonds to 20 video:
	https://www.youtube.com/watch?v=h6udqW6Vh
Lesson 1	Wg
Answer these questions:	How many number bonds to 20 can you
Which colour represented each emotion?	remember?
What were the emotions?	Write them down as sums $-e.g. 19 + 1 = 20$
What do you think made the colour monster feel	Show them in a part-whole model – e.g.
these ways?	
Task:	(20)
Draw yourself and colour in how you are feeling.	
Lesson 2	19 1
Answer these questions:	
What was the last emotion?	Lesson 2
How did he feel when he was pink?	Answer these questions:
Task:	Use coins (or something similar) to help you add
Write a list of the things that would make you feel the	the two groups.
colour pink.	4 + 15 = 8 + 11 =
	1 + 19 = 2 + 7 =
Lesson 3	
Answer these questions:	3+8= 6+8=
What other colours can you think of and what	0.0
emotions could they have?	5 · 14 - 5 · 7 -
Task:	5 + 14 = 5 + 7 =
Draw a monster, colour him in using a different colour	Now draw your sums as part-wholes.
then write how he is feeling.	Lesson 3
	Answer these questions by jumping on a number
	line:
	2 + 17 = 1 + 18 =
	3 + 13 = 9 + 10 =
	3 + 10 = 3 + 7 =
	4 + 14 = 8 + 12 =

	Science	Art
What is the summer How are they differe What clothes do you	song. be.com/watch?v=8ZjpI6fgYSY r like? What is the winter like? ent? u wear in the summer?	Design and make your own colour monster. You can use things from around the house to make him, like toilet roll tubes and cereal boxes.
Explain that we wea	u wear in the winter? In these clothes for different reasons. summer and winter clothes. Winter Clothes	
sandals	jumper	



NURSES STATION Class of the second ROOM HAND 000

There was once an owl called Dotty,

A nurse with a uniform all spotty.


Near to Dotty there lives a dog called Dave, Who every morning gives nurse Dotty a




But this morning Dave doesn't have his normal big grin, Because there is something really worrying him.

M M M M M M

She works in the hospital up the hill, Looking after all the children who are ill. 3 22 3 3



There has been talk about coronavirus everywhere, And hearing about it is giving Dave a big scare.

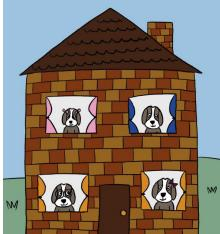


It is on the TV, at home and school everyday, Dave is worried that everything won't be okay.



There is lots of different and scary things being said, So nurse Dotty wants to make sure Dave knows the truth instead. M M M







Some schools and shops have also closed to stop lots of people being all together, But just for now to keep people safe; it will not be forever.



Dave has a grandma and he knows she is a

little bit old,

He is worried because coronavirus is more

dangerous for her he has been told.

they will take what she needs to her.

Nurse Dotty says that it may make her more

poorly than it would him or his sister,

But that is why she will stay at home and


If he gets coronavirus, Dave asks, will he need If he is to visit nurse Dotty at the hospital, Nurse Dotty explains that no that's not the case at all.



To keep everyone safe is the reason that there are all these plans, All Dave needs to do is stay calm and



Now Dave knows the truth he is no longer scared,



Nurse Dotty explains that on TV and everywhere people will say lots of things, But no matter what Dave hears we are ready for what coronavirus brings.



He knows to keep washing his hands and if poorly at home he has to stay, But most of all; now he knows he is going to be okay.



If he is poorly then home is the best place for him to stay,

PLACE

BEST

Unless he needs some help; only then would to hospital he make his way.

ONLY

IF

NEEDED

Colour in Nurse Dotty

